WEIGHING AND METERING BIN



HIGH PRECISION METERING AND WEIGHING SYSTEMS



The BCD.OSB has been specifically designed to meter flow of strands. It consists of a belt with a storage/levelling area located at the top of the machine and a weighing area at the front end. Another important function of this scale is to create a mat of strands with a controlled constant height at discharge.

MAIN FEATURES


Sturdy, vibration free construction • Levelling raceback device for bin feeding system to form an even mat • Weighing bridge (high precision system) to optimise the ratio between the actual weight (material) and the tare (belt)
Encoder to measure weigh belt speed • Anti-static weigh belt • Large diameter drive drum to minimize belt tension • High tech microprocessor for weighing rate control • Electronic level system • Continuous discharge flow.

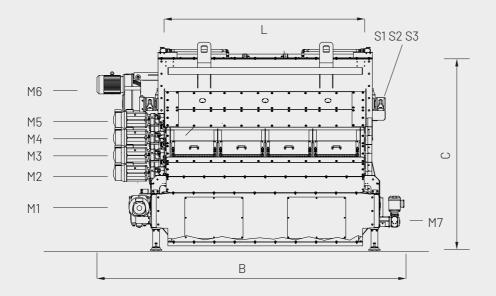
ADVANTAGES

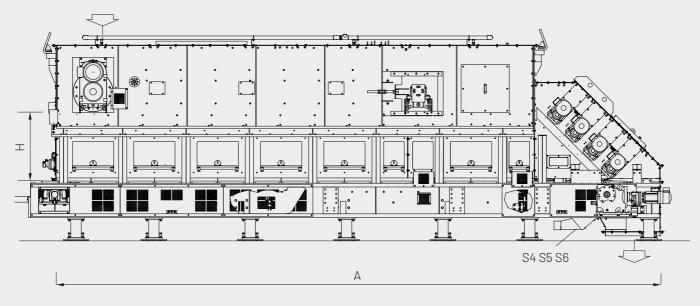
Extremely versatile and suitable for OSB • Extremely simple to calibrate
High precision and repeatability • Simple and easy to maintain.

IMAL SrI - Via R. Carriera, 63 - 41126 San Damaso (MO) - Italy Ph: +39 059 465500 - Fax: +39 059 468410 - info@imal.com

BEST IN CLASS FOR:







precision: better than $\pm\,0,5\%.$ range: 20-100% of the full scale.

MODEL	OVERALL DIMENSIONS mm					INSTALLED POWER kW			
	А	В	С	H max. mat height	L max. mat width	M1	M2-M5	M6	M7
BCD.0SB 1500	9500	3150	3000	800	1500	0,75	3	4	0,75
BCD.0SB 2000	9500	3750	3000	800	2000	0,75	3	4	0,75
BCD.0SB 2750	9500	4500	3000	800	2750	1,1	4	5,5	0,75
BCD.0SB 3500	9500	5250	3000	800	3500	1,1	5,5	7,5	1,1

MODEL	MAX THROUGHPUT kg/h	MAX BIN VOLUME m ³	TOTAL SUCTION S1-S6 m ³ /h	WEIGHT kg
BCD.0SB 1500	22500	8.5	1350	13700
BCD.0SB 2000	30000	11	1350	14500
BCD.0SB 2750	40000	15	1800	17400
BCD.0SB 3500	50000	19	1800	19500

• U: Sprinkler nozzles for fire extinguishing system C: Calibrated chain for calibration and verification • P: electrical pre-wiring in a box on board the machine • ATEX: equipment meets EC directive 94/9/CE/ATEX 95 and is suitable for installation in Zone 22 (on the basis of Directive 99/92/CE ATEX 137), and that is, intended for use in potentially explosive atmospheres due to the presence of dust.

215